The Ultimate Guide to Attracting Birds: 301 Tips and Tricks for Identifying and Feeding Your Feathered Friends

If you're a nature lover like us, then birdwatching is probably one of your favorite pastimes. There's nothing quite like the sight and sound of colorful birds fluttering around in your backyard. But do you find yourself struggling to identify different species? Or perhaps you're looking for ways to attract more birds to your garden? Look no further! In this comprehensive guide, we will cover 301 tips and tricks to help you identify, feed, and attract birds to your backyard sanctuary. Let's dive in!

Section 1: Identifying Birds

1. Get to Know the Local Bird Species

To identify birds effectively, it's essential to familiarize yourself with the native bird species in your area. Invest in a good field guide or download a bird identification app on your smartphone. This way, you'll have the necessary information at your fingertips whenever you spot a new bird.

2. Pay Attention to Plumage

Birds come in various colors, patterns, and sizes. Pay close attention to their plumage, as this is often the key to identifying different species. Note the color of their feathers, distinctive markings, and any variations between males and females.



Backyard Bird Watcher's Bible for Kids : The Complete Guide to Identifying, Feeding, and Attracting Birds + 301 things your kid can do

during the summer by Albert M. Sandler (Kindle Edition)

🚖 🚖 🚖 🚖 5 out of 5	
Language : English	
File size : 10173 KB	
Text-to-Speech : Enabled	
Screen Reader : Supported	
Enhanced typesetting : Enabled	
Print length : 107 pages	
Lending : Enabled	
Paperback : 182 pages	
Item Weight : 11.8 ounces	
Dimensions : 6 x 0.41 x 9 inches	



3. Observe Their Behavior

Observing bird behavior can provide valuable clues for identification. Note how they fly, perch, feed, and interact with one another. Some species have unique behaviors, such as hovering or feeding upside down, which can help narrow down your identification options.

4. Listen to Their Calls

Birds have an incredible array of calls and songs. Familiarize yourself with the typical sounds of common bird species in your area. Use mobile apps or online resources that allow you to listen to bird songs, and practice differentiating between species by ear.

5. Seek out Expert Help

If you're struggling to identify a particular bird, don't hesitate to seek expert help. Contact your local bird-watching community or ornithologist for guidance. Sometimes, experienced birdwatchers may assist you in identifying rare or migratory bird species that require a more advanced knowledge base.

Section 2: Feeding Birds

6. Provide a Variety of Feeder Types

Offer a range of bird feeders, including platform, tube, and suet feeders. Different species have different feeding preferences, so having various options will attract a diverse group of birds to your yard.

7. Use Appropriate Bird Food

Choose the right bird food according to the species you want to attract. While black oil sunflower seeds are popular and attract a wide range of birds, some species prefer millet, nyjer, or suet. Research the feeding preferences of the birds in your area and select feed accordingly.

8. Keep Feeders Clean

Bird feeders can quickly become breeding grounds for bacteria and disease if not cleaned regularly. Regularly wash your bird feeders with hot, soapy water and rinse them thoroughly to prevent the spread of infections among your feathered visitors.

9. Provide Fresh Water

Just like humans, birds need a fresh water source. Equip your backyard with a bird bath or a shallow dish filled with clean water. Change the water daily to prevent the buildup of algae or mosquito larvae, ensuring your feathered friends have a safe and refreshing place to drink and bathe.

10. Create Sheltered Areas

Having sheltered areas in your garden will not only provide safety for the birds but also attract them by offering protection from predators and harsh weather conditions. Plant native shrubs and trees, and consider placing birdhouses or nesting boxes around your yard.

Section 3: Attracting Birds

11. Plant Native Flowers

Native flowers attract a wide variety of birds, as they provide natural sources of nectar, seeds, and insects. Research which flowers are native to your region and include them in your garden to create an appealing and sustainable habitat for birds.

12. Provide Fruit-Bearing Trees and Shrubs

Birds love fruits! Plant fruit-bearing trees and shrubs such as berry bushes, apple, or cherry trees to entice birds to visit your garden. Not only will they enjoy the fruits, but you'll also get to witness the beauty of birds feasting on nature's bounty.

13. Create Bird-Friendly Landscaping

Design your garden to include a variety of heights and textures, from ground cover to tall trees. This diverse landscape will provide birds with different foraging and nesting opportunities, attracting a wider range of species.

14. Avoid Chemical Use

Avoid using pesticides and herbicides in your garden, as they can harm birds directly or indirectly by contaminating their food sources. Embrace organic and eco-friendly gardening practices to ensure a safe and healthy environment for your feathered friends.

15. Stay Consistent

Birds are creatures of habit. By providing a consistent and reliable food and water source, they will become accustomed to visiting your garden regularly. Make sure to refill feeders and clean bird baths on a regular schedule, especially during critical times like breeding or migration seasons.

Birdwatching is a rewarding hobby that connects us with the beauty of nature. By mastering the art of bird identification and creating an inviting habitat, you'll experience a world of colorful and melodious visitors right in your own backyard. Remember, patience and perseverance are essential when attracting birds, so enjoy the journey and cherish every moment spent observing these magnificent creatures. Happy birdwatching!



Backyard Bird Watcher's Bible for Kids : The Complete Guide to Identifying, Feeding, and Attracting Birds + 301 things your kid can do

during the summer by Albert M. Sandler (Kindle Edition)

of 5
English
10173 KB
Enabled
Supported
Enabled
107 pages
Enabled
182 pages
11.8 ounces
6 x 0.41 x 9 inches

DOWNLOAD E-BOOK

Are you aware kids are fascinated by nature discovery?

Taking time to help them get to know the birds who share our habitat is a wonderful pastime for families.

Though most of us don't live in the thick of natural reserves, almost any habitat has a variety of birds to captivate a child's interest.

Any time of year is excellent for observing birds. Each season offers new insights into how birds cope within the environment.

During spring and fall, mass migration of some birds takes place — an outstanding sensation.

Children begin to notice relationships and differences in birds, and that builds their skill for identifying birds. But the enjoyable part of bird watching (or birding) is witnessing bird behavior.

With vast bird-watching experience, your kids can refine their skills in concentration, reasoning, and observation. And they learn to deduce the hows and whys of bird behavior.

Observing birds in action — whether it be humorous or combative — is much more pleasure than just rattling off names! Whether you live among subdivisions, cornfields, lakes, streams, or near a river, you can put these bird-watching basics to good use with your kids.

Do you know it's the stuff family ties are forged on? Please teach Children Good Birding Manners— like to be respectful of habitat and neighbors' yards. Don't shake trees, stone birds, take eggs, or wreck nests. Walk slowly and quietly. Point out birds, don't yell.

Take pictures with a camera, nothing else. Leave grounded (fledgling) birds alone; their mom is probably nearby waiting for you to leave before she supports it back to the nest. (It's a tale that birds can smell and refuse the human connection.) Keep pets like wild dogs leashed, so they don't chase beautiful birds, inconvenience neighbors, or destroy fragile habitats. Take only memories away with you and leave only footprints behind. Dress, so you don't invite poisonous ivy or insect bites. Bring binoculars (or spotting scope), so your kids can focus on details, like bird color or beak shape. A camera, notebooks, or a sketch pad and pencils help kids focus on detail and allow them to reflect on what they observe. A notepad and pencil for recording species are handy, too. (Kids can keep a yearly bird record to track bird population increase or decrease.)

Above all, your backyard can be an excellent bird habitat, particularly if you offer a landscape with good bird benefits for eating, drinking, nesting, and finding shelter from predators.

Have kids provide fresh water daily in birdbaths and fill bird feeders as demanded. Your kids can tend your bird-friendly garden, too.

In the book, "Bird Watcher's Bible For Kids, The Complete Guide to Identifying, Feeding, and Attracting Birds + 301 things your kid can do during the summer! Your kids will learn about birds, and will know 301 things they can do during the summer!

In the book "Backyard Bird Watcher's Bible for Kids, the Complete Guide to Identifying, Feeding, and Attracting Birds + 301 things your kid can do during the summer! Your kids will learn about birds and will know 301 things they can do during the summer!"

Topic Covered:

•Backyard Birdwatching - Connecting Kids to Nature!

•Identifying 80+ Backyard Birds

•The Primary Reason to Consider a Bird House (and a Bird Feeder) in Your Backyard

•10 Fun Ways to Get Kids Drawn to Birds and Bird Watching

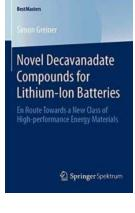
•Bird Pools you should add to Your Backyard Wildlife Habitat.

•The Backyard Birdwatcher's Guide to Attracting Hummingbirds to your Backyard

- •The Charming Little Robin in Your Backyard
- •The step by step procedure to Making a Bird Feeder | DIY Homemade Plastic

Bottle Bird Feeder

•301 Things Your Kid can do during the summer




The Future is Here: Discover the Bestmasters' **Breakthrough in High Performance Energy Materials**

When it comes to developing new technologies, one crucial aspect is the quest for high performance energy materials. These materials have the potential to revolutionize...



"Discover the Astonishing Power of Hope: Why Hope Is the Last to Die and What It Can Do for You!"

Hope is an extraordinary force that resides within each one of us. It is a wellspring of positivity that can guide us through the darkest of times and empower us to...



)K 15 THE KOREAN WAR 1950-1953

BC

15 Shocking Facts About American Military History: The Korean War 1950-1953

The Korean War, often referred to as the "Forgotten War," was a significant conflict that took place between June 1950 and July 1953. This article dives into the captivating...




The Ultimate Guide To The Essential Sites: Discover Hidden Gems and Must-Visit Spots!

Are you looking for the ultimate guide to the essential sites around the world? Look no further! In this comprehensive article, we will take you on a virtual journey through...




Unveiling the Epic World of Shadow Of The Fox Julie Kagawa - An Irresistible Journey into a World of Fantasy

If you are a fan of thrilling and enchanting fantasy novels, Julie Kagawa's "Shadow Of The Fox" is a must-read for you. This mesmerizing tale takes you on an...



Unveiling the Secrets of Airplane Flight Dynamics And Automatic Flight Controls: Everything You Need to Know!

The Fascinating World of Airplane Flight Dynamics When you gaze at the sky and marvel at the graceful motion of an airplane soaring through the clouds, have you ever...



How to Measure the Infinite: Unlocking the Secrets of the Universe

About the Universe and its Infinite Nature When we gaze upon the night sky, we are met with a majestic sight - countless stars scattered across the vast expanse of space....



Unveiling the Remarkable Stories of Indigenous Success in Australian Sport

Sports have always been an integral part of Australian culture, and the country boasts a rich and diverse sporting history. One aspect of this history that deserves...